



## "Credit Market and Macroeconomic Volatility" Discussion by Ferre De Graeve Ghent University

Ferre De Graeve – Discussion Mendicino – CEPR/BoF

pag. 1



### **Summary**

•  $\gamma \downarrow$  CAN lead to amplification $\uparrow$  (theory)

•  $\gamma \downarrow$  WILL lead to  $\sigma(y) \uparrow$  (theory + empirics)



### **Summary**

- Discussion:
- $\gamma \downarrow$  CAN lead to amplification $\uparrow$  (theory)
- Significant contribution
- $\gamma \downarrow$  WILL lead to  $\sigma(y) \uparrow$  (theory + empirics)
- Challenge this

# γ↓ CAN lead to amplification↑ (theory)

• Kiyotaki-Moore: collateral constraints can generate amplification in non-standard model

REAL PRINT OF STREET, STRE

UNIVERSITEIT

- Cordoba-Ripoll: generally small effects under standard assumptions
- This paper counters the latter: significant amplification can arise in standard model (with capital reallocation) if stronger rationing is allowed for



# $\gamma \downarrow$ WILL lead to $\sigma(y) \uparrow$

- Theory:
  - What does the model say about  $corr(\gamma, \sigma(y))$ ?
- Empirics:
  - What do the data say about  $corr(\gamma, \sigma(y))$ ?



## Theory: given measure of volatility

- Model can have  $corr(\gamma, \sigma(y)) > = < 0$
- Ways to see this
  - In the one sector model:
    - · Can generate all signs: inverse U (figure 10d, 11c)
    - · Two sector model nests the one sector model
  - In the two sector model
    - Simplifying assumptions help to get model intuition across
    - But need to assess robustness of the relation for different parameter values
    - E.g. introducing more heterogeneity between the groups: what happens if unconstrained sector is more productive?



- "volatility" = amplification after productivity shock
- $\bullet$  When studying the effects of changing  $\gamma$ 
  - The amplification measure ignores the output volatility generated by the transition from one steady state to the other, that takes place because of the change in γ
  - This (unconditional) volatility:
    - Need not respond in the same direction as amplification after productivity shock
    - · Is more tightly linked to the research question (the effect of  $\gamma$  on  $\sigma(y)$ ), so why not use it?

UNIVERSITEI



### Theory

- corr( $\gamma$ ,  $\sigma(y)$ ) < 0 is not a robust feature of the model
- It depends on
  - Other parameters in the model
  - Measure of volatility chosen

# What do the data say about $corr(\gamma, \sigma(y))$ ?

• Paper result:  $corr(\gamma, \sigma(y)) < 0$ 

- How does this relate to:
- Existing evidence?
  - Kent, Smith and Holloway (2005): zero or positive (OECD countries)
  - Easterly, Islam and Stiglitz (2001): non-linear
- The model?
  - Raddatz (2003) and Larrain (2004): negative in data, but compete for alternative explanations
  - This paper also has within-country implications that could be tested to validate the model
    - · Q implications of this model suggest caution



- Paper result:  $corr(\gamma, \sigma(y)) < 0$ , so yes.
- For OECD

ANAL STREET STREET

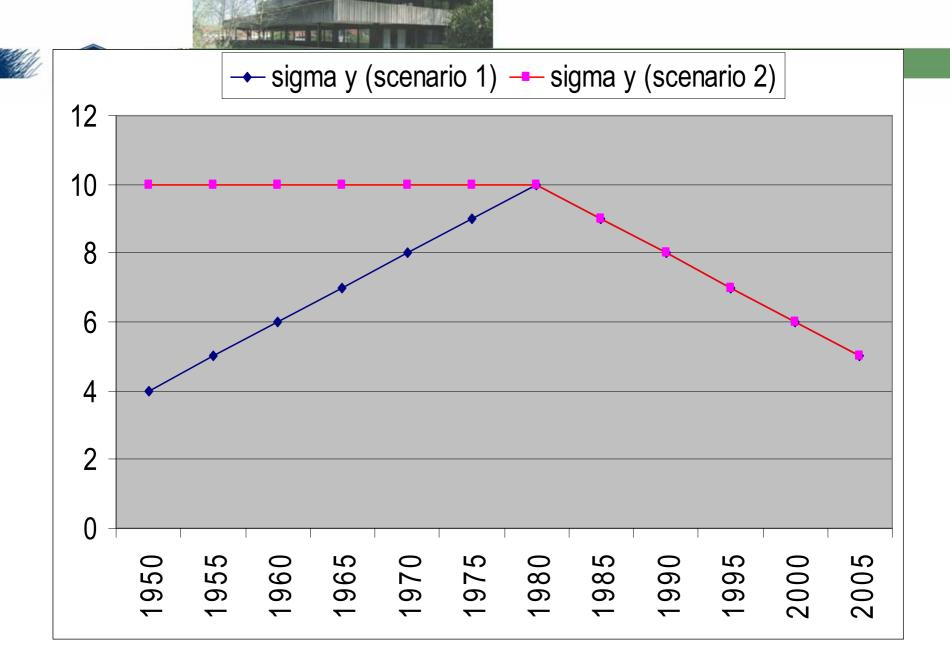
• Post 1983

# Is $\gamma \uparrow$ at the root of the Great Moderation?

• Example: US

UNIVERSITEIT

- Example applies to many OECD countries
- $\sigma(y) \downarrow$  started only in early 80's
  - Scenario 1: increased prior to 80's
  - Scenario 2: constant prior to 80's



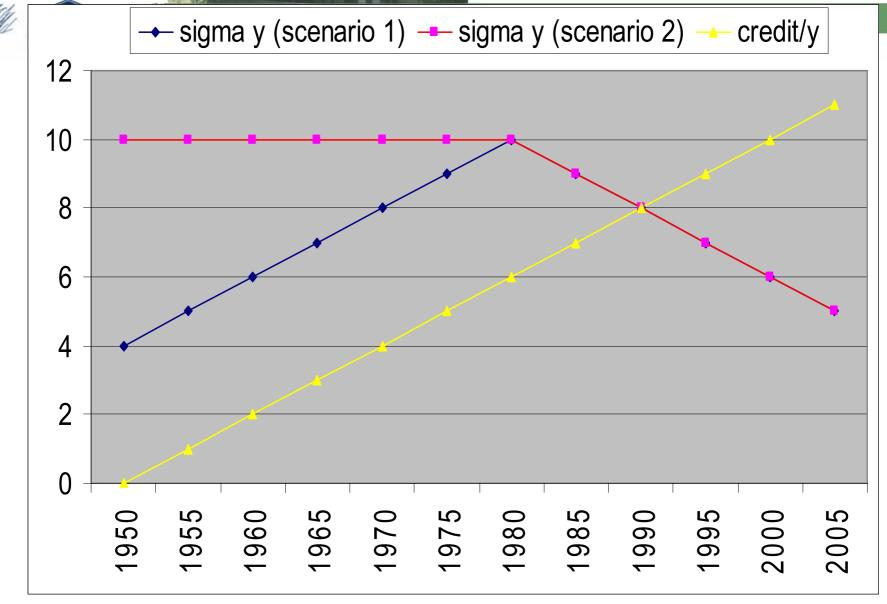


## Sample period (cont'd)

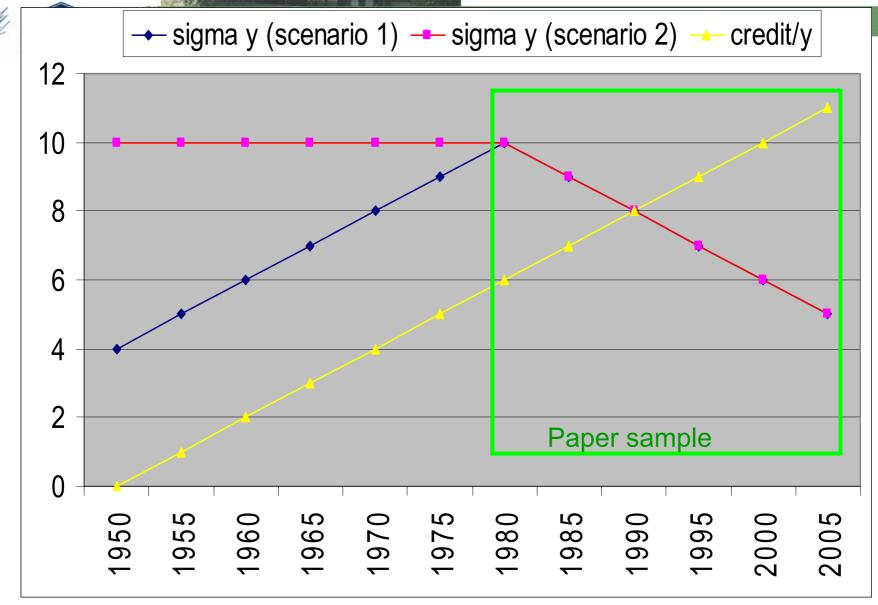
- Credit/y ↑ fairly continuously:
  - Table: private credit / GDP
  - (Source: US FOF, households+nonfinancial businesses)

1955	1965	1975	1985	1995	2005
66.1	89.4	97.5	115.1	121.3	158.9

TANKAR RES IN CASE



NAMES AN ALL STR. S. I.S. (1988)





## Sample period

- This is a challenge for the model (as discussed by the author):
- In a longer sample the negative correlation may break down (scenario 2) or even become positive (scenario 1)!
- Bad news?
  - Not necessarily, because the model CAN, but NEED NOT have  $corr(\gamma, \sigma(y)) < 0$



GFNI

### Conclusion

- $\gamma \downarrow$  CAN lead to amplification  $\uparrow$
- Significant theoretical contribution
- $\gamma \downarrow$  WILL lead to  $\sigma(y) \uparrow$
- NOT NECESSARILY
  - Not in the data
  - Not in the model
  - Which is exactly why this may be a good model!



## **Suggestions**

- Use unconditional measure of volatility
- Validate the mechanisms specific to this model

- To explain the Great Moderation, need to answer why  $\gamma \uparrow$  did not generate lower volatility prior to 80's